
Dual Diagnosis Service




When you're ready!

call 0800 845 1818 www.cads.org.nz

Te Whatu Ora Health New Zealand

Dual Diagnosis Service




When you're ready!

call 0800 845 1818

www.cads.org.nz

Te Whatu Ora

Dual Diagnosis Service



When you're ready!

call 0800 845 1818

www.cads.org.nz

Te Whatu Ora

Dual Diagnosis is a specialist service for people adversely affected by substance use and mental illness. **You need to be a client of mental health services** to engage with us as we work collaboratively with inpatient and out-patient mental health teams to:

- Assess people's use of substances and their effects
- Work alongside you and your support people to improve your quality of life
- Work in partnership with the inpatient mental health team or CMHC clinician and psychiatrist

To access Dual Diagnosis speak with your mental health clinician. They will/can send us a referral on your behalf.

Appointments

Mon – Fri 9am – 4pm

Walk in clinic
is not available for Dual Diagnosis

We are a mobile team so can meet you at your home, at another service or wherever is comfortable for you.

Dual Diagnosis is a specialist service for people adversely affected by substance use and mental illness. **You need to be a client of mental health services** to engage with us as we work collaboratively with inpatient and out-patient mental health teams to:

- Assess people's use of substances and their effects
- Work alongside you and your support people to improve your quality of life
- Work in partnership with the inpatient mental health team or CMHC clinician and psychiatrist

To access Dual Diagnosis speak with your mental health clinician. They will send us a referral on your behalf.

Appointments

Mon – Fri 9am – 4pm

Walk in clinic
is not available for Dual Diagnosis

We are a mobile team so can meet clients in their own home, at another service or wherever is comfortable for you. **Dual Diagnosis** is a specialist service for people adversely affected by substance use and mental illness. **You need to be a client of mental health services** to engage with us as we work collaboratively with inpatient and out-patient mental health teams to:

- Assess people's use of substances and their effects
- Work alongside you and your support people to improve your quality of life
- Work in partnership with the inpatient mental health team or CMHC clinician and psychiatrist

To access Dual Diagnosis speak with your mental health clinician. They will send us a referral on your behalf.

Appointments

Mon – Fri 9am – 4pm

Walk in clinic
is not available for Dual Diagnosis

We are a mobile team so can meet clients in their own home, at another service or wherever is comfortable for you.